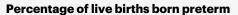
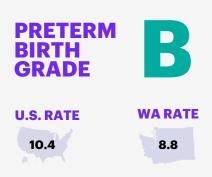
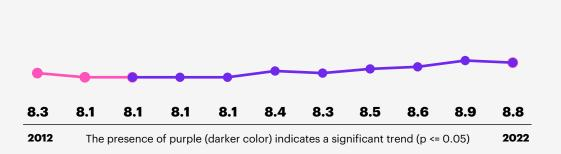
2023 MARCH OF DIMES REPORT CARD WASHINGTON

The preterm birth rate in Washington was 8.8% in 2022, lower than the rate in 2021

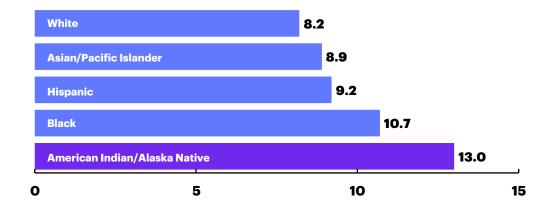






The preterm birth rate among babies born to American Indian/Alaska Native birthing people is 1.5x higher than the rate among all other babies

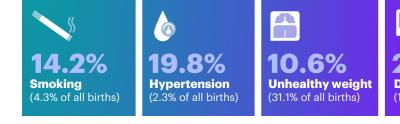
Preterm birth rate by race/ethnicity, 2020-2022

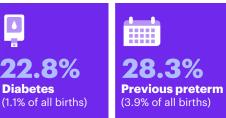


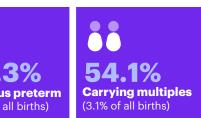
This chart is intended to highlight disparities in data related to race/ethnicity and should serve as a starting point for discussion about addressing systemic racism and inequality.

Many factors make birthing people more likely to have a preterm birth

Preterm birth (PTB) rate among birthing people by maternal factor (blue) and overall prevalence (in parentheses), 2022







Note: More than one factor can occur at the same time. Hypertension, diabetes, smoking, and unhealthy weight occur prior to pregnancy. U.S. PTB rates are as follows: smoking: 15%; hypertension: 23%; unhealthy weight: 12%; diabetes: 29%; previous preterm: 30%; carrying multiples: 62%.

Source: National Center for Health Statistics, 2012-2022 natality data.

THE 2023 MARCH OF DIMES REPORT CARD:

THE STATE OF MATERNAL AND INFANT HEALTH FOR AMERICAN FAMILIES

For the full report card visit www.marchofdimes.org/reportcard

For details on data sources and calculations, see Technical Notes: www.marchofdimes.org/reportcard-technicalnotes

WASHINGTON

The infant mortality rate decreased in the last decade; In 2021, 366 babies died before their first birthday

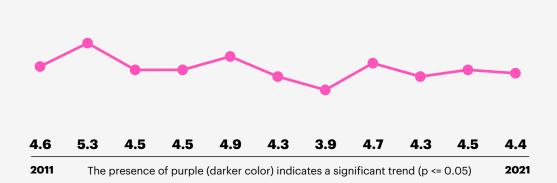
Rate per 1,000 live births

INFANT MORTALITY RATE

4.4

U.S. RATE

5.4



Source: National Center for Health Statistics, Period Linked Birth/Infant Death data, 2011-2021.

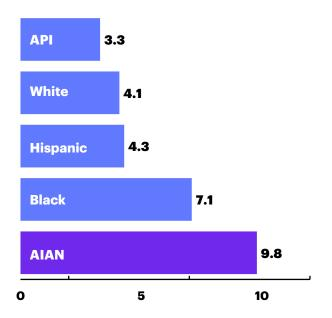
The infant mortality rate among babies born to American Indian/Alaska Native birthing people is 2.2x the state rate

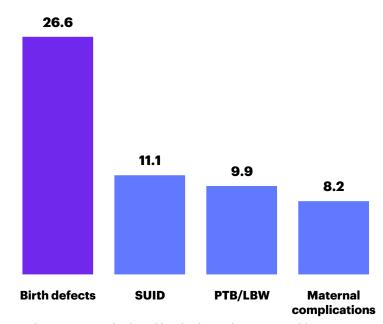
Infant mortality rate per 1,000 live births

Rate per 1,000 live births, 2019-2021

Leading causes of infant death

Percent of total deaths by primary cause, 2019-2021





Notes: API = Asian/Pacific Islander; AIAN = American Indian/Alaska Native; PTB/LBW = preterm birth and low birth weight; SUID = sudden unexpected infant death.

THE 2023 MARCH OF DIMES REPORT CARD:

THE STATE OF MATERNAL AND INFANT HEALTH FOR AMERICAN FAMILIES

For the full report card visit www.marchofdimes.org/reportcard

For details on data sources and calculations, see Technical Notes: www.marchofdimes.org/reportcard-technicalnotes

WASHINGTON

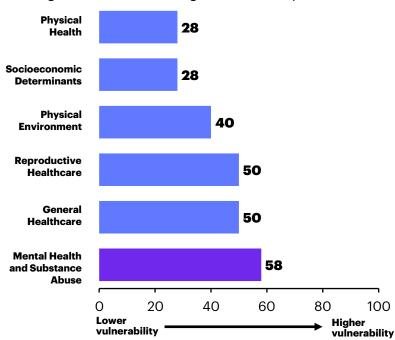
Birthing people in Washington have a moderate vulnerability to poor outcomes and are most vulnerable due to mental health and substance use

MVI by county in Washington

Very Low Low Moderate High Very High 0-19.9 20-39.9 40-59.9 60-79.9 80-100

Factors related to maternal vulnerability

Higher scores indicate higher vulnerability



Notes: The Maternity Vulnerability Index (MVI) is a tool used to understand where birthing people in each state may be more likely to have poor outcomes, including preterm birth and maternal death, due to clinical risk factors and other social, contextual, and environmental factors. Visit https://mvi.surgoventures.org/.

Source: Surgo Health, Maternal Vulnerability Index, 2023.

The measures below are important indicators for how Washington is supporting the health of birthing people

20.4
PER 100,000 BIRTHS

23.5

25.4

26.3

6.4

15.5

MATERNAL MORTALITY

This shows the death rate of birthing people from complications of pregnancy or childbirth that occur during the pregnancy or within 6 weeks after the pregnancy ends.

LOW-RISK CESAREAN BIRTH

This shows Cesarean births for firsttime moms, carrying a single baby, positioned head-first, and at least 37 weeks pregnant. PERCENT

INADEQUATE PRENATAL CARE

Percent of birthing people who received care beginning in the fifth month or later or less than 50% of the appropriate number of visits for the infant's gestational age.

Source: National Center for Health Statistics, Mortality data, 2018-2021. National Center for Health Statistics, Natality data, 2022.

THE 2023 MARCH OF DIMES REPORT CARD:

THE STATE OF MATERNAL AND INFANT HEALTH FOR AMERICAN FAMILIES

For the full report card visit www.marchofdimes.org/reportcard

For details on data sources and calculations, see Technical Notes: www.marchofdimes.org/reportcard-technicalnotes

WASHINGTON

Adoption of the following policies and sufficient funding in Washington is critical to improve and sustain maternal and infant healthcare



MEDICAID EXTENSION

State has extended coverage for women to one year postpartum.



MEDICAID EXPANSION

State has adopted this policy, which allows birthing people greater access to preventative care during pregnancy.



PAID FAMILY LEAVE

State has required employers to provide a paid option while out on parental leave.



DOULA REIMBURSEMENT POLICY

State Medicaid agency is actively reimbursing doula care.



MATERNAL MORTALITY REVIEW COMMITTEE

State has a federally funded MMRC committee, which is recognized as essential to understanding and addressing the causes of maternal death.



FETAL AND INFANT MORTALITY REVIEW

State has a Fetal and Infant Mortality Review team or teams to identify and review causes of death.

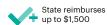


PERINATAL QUALITY COLLABORATIVE

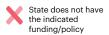
State has a federally funded PQC to identify and improve quality care issues in maternal and infant healthcare.

Legend











OVER 380,000 BABIES WERE BORN PRETERM IN 2022. EVERY DATA POINT REPRESENTS A PERSON WITH A UNIQUE STORY – HERE'S JUST ONE.

At 37 years old, Ashley Taylor got pregnant after her first round of IVF. The pregnancy went smoothly until, at 18 weeks, her water broke. She was put on bed rest in the hospital to help save the pregnancy. Ashley remained there for five weeks of excruciating back pain and uncertainty—until she went into labor. Julia was born at 23 weeks and six days, weighing 1 pound, 2.3 ounces. "I knew that I loved her more than anything from the very beginning when she came into this world and they asked me, 'What do you want to do?' And I said, 'Everything possible.' And now she's an amazing little girl with so much personality."

Far too many families are affected by prematurity. We advocate for policies outlined in this year's 2023 March of Dimes Report Card to prioritize the health of all families—especially moms and babies of color.